

NEBRASKA PUBLIC SCHOOLS AT-A-GLANCE 2016 DATA YEAR: 2014-2015



STUDENT SUCCESS AND ACCESS



Positive Partnerships, Relationships & Student Success

ATTENDANCE RATE¹





21ST CENTURY COMMUNITY **LEARNING CENTERS⁵**



A total student population of 19,586

115 sites in **30** communities

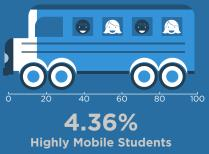


Transitions

GRADUATION RATE 2015 Cohort¹



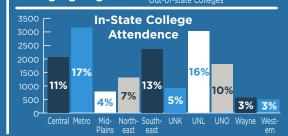
MOBILITY¹



12.25% **School Mobility Rate**

COLLEGE ATTENDANCE⁴







Educational Opportunities & Access

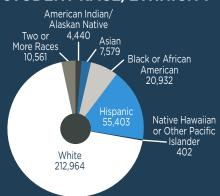
312,281 Public School Students MEMBERSHIP¹



- 15,253
- 115,596
 - 67,869

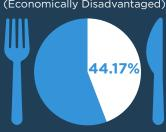
Pre-kindergarten 23,951 Kindergarten Elementary (Grades 1-5) Middle (Grades 6-8) • High School (Grades 9-12) 89.612

STUDENT RACE/ETHNICITY¹



FREE/REDUCED PRICE MEALS¹

(Economically Disadvantaged)

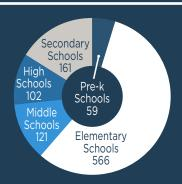


SCHOOLS² 245

Public School Districts

1,009 Public School Buildings

Educational Service Units



STUDENT CHARACTERISTICS¹

14.51% High Ability Learners

14.71% Special Education

English Language Learners

18.23% Pre-kindergarten Programs Full



TEACHING AND LEARNING



College & Career Ready

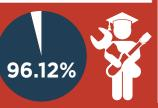


TECHNICAL SKILL ATTAINMENT⁷

Number of CTE Concentrators Who Passed Technical Skill Assessments Aligned with Industry-Recognized Standards

PLACEMENT⁷

Number of CTE Concentrators Who Graduated High School and Went on to Postsecondary Education or Advanced Training, Military Service, or Employment



PROGRAMS OF STUDY⁸

School Districts Offering at Least One State Model Program of Study, by Career Field

76









245 Total School Districts in Nebraska



Assessment

STUDENT PERFORMANCE¹

Nebraska State Accountability: NeSA Scores Meets or Exceeds Expectations

AVERAGE ACT SCORES¹ Nebraska



Elementary (4th Grade unless specified)



Middle School (8th Grade)



High School (11th Grade)





Educator Effectiveness

CIMENT (FTEX

Public Districts STAFF ASSIGNMENT (FTE)²

Superintendents 207
Assistant Superintendents 20
Principals 778
Assistant Principals 288
Teachers 22,881
Counselors 798
Curriculum Specialists 116
Media Specialists/Librarians 546

TEACHER/PRINCIPAL EVALUATION PILOT⁶

Ashland-Greenwood
Ainsworth
Bellevue
Central City
Dorchester
Dundy Co/Stratton
Falls City
Hitchcock County
Lakeview
Leyton

Nebraska City Paxton Perkins County Scottsbluff South Sioux City Wisner-Pilger



TEACHING EXPERIENCE AVERAGE¹



TEACHERS WITH MASTERS DEGREES



52.16%

12,146 Teachers

McCool Junction

¹2014-2015 State of the Schools Report: A Report on Nebraska Public Schools. (2016). Available at reportcard.education.ne.gov

² School counts: 2014-2015 Statistics & Facts About Nebraska Schools. (2016). Available from the Data Reporting System Quick Facts at http://drs.education.ne.gov/Pages/DistrictandSchoolInformation.aspx. Membership: 2014-15 Membership by Grade, Race and Gender. Available from the Data Reporting System Quick Facts at http://drs.education.ne.gov/quickfacts/Pages/StudentCharacteristics.aspx3

³ Data Reporting System: Student Characteristics. (2016). Advanced Inquiry [Data file]. Available at drs.education.ne.gov/advancedinquiry/Pages/StudentCharacteristics.aspx

⁴ Nebraska High School Feedback Report-2015. Available upon request from the Nebraska Department of Education.

⁵ 2014-2015 Annual Evaluation Report for 21st CCLC. (2016). Available at www.education.ne.gov/21stcclc/ProgramEvaluation/ProgramEvaluationHomepage.html6

⁶ Pilot Contact List. (2015). Available at www.education.ne.gov/ci/Documents/ESU%20Contacts%20Map.pdf7

³ Statewide Perkins Report Card. (2016). Available at http://www.education.ne.gov/nce/Accountability/ReportCards/SecondaryPDFs/1415/StateData.pdf8

Programs of Study: Districts with Offerings-2016. Available upon request from the Nebraska Department of Education.